













# EVER on 170<sup>th</sup>

17004 107 Avenue NW, Edmonton





## **Corner Location in West Edmonton**

Join Harvey's, Swiss Chalet, and Starbucks! Convenient, high traffic corner location with exceptional visibility on 170th Street. This site is comprised of a two-storey building, a single-storey retail building, and a standalone Starbucks. It is well suited for a variety of general retail, food & beverage, and professional users. The two-storey professional building features large windows and wide sidewalks, with ample surface parking.

- Situated at controlled intersection on a busy corner with excellent exposure on 170th Street
- Shared access with retail complex to the north
- Direct and easy access from 107th Avenue and 172nd Street
- 4 access points; 2 north, 1 south, 1 west
- Easily accessible by public transit
- A few minutes south of the Yellowhead HWY, allowing quick and convenient access to the Anthony Henday Drive
- 15 minute drive to Downtown Edmonton, and only a few minutes from West Edmonton Mall

# **Demographics (2018)**



### **POPULATION**

5KM

128,291



# **BUSINESSES & EMPLOYEES**

5KM

5KM

5,770 Businesses 84,460 Employees



#### **ANNUAL CONSUMER SPENDING**

5KM

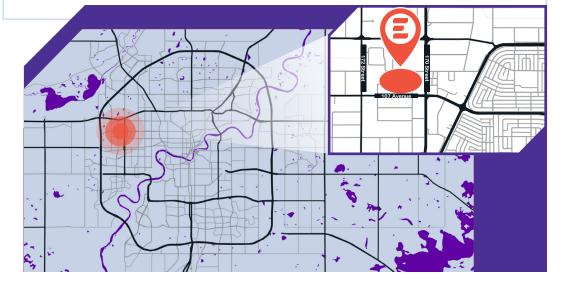
\$5.36 MILL



#### **VEHICLES PER DAY**

170 Street 107 Avenue

29,800 VPD 16,000 VPD









# **SITE PHOTOS**





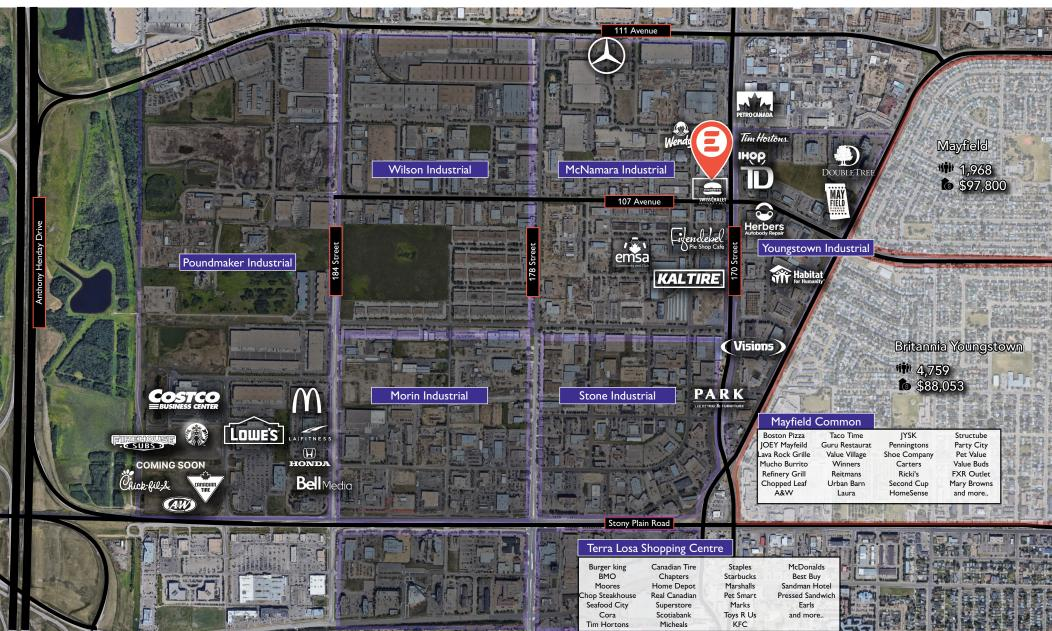


















#### **LEGAL DESCRIPTION**

Lot 4A, Block 2, Plan 8023090

#### **LEASE RATE**

#### **ZONING**

**BE - Business Employment** 

### **DEVELOPMENT SIZE**

31,934 SF +/- (New Development) plus existing Harvey's & Swiss Chalet

#### **PARKING**

131 Paved Surface Stalls

### **AVAILABILITY**

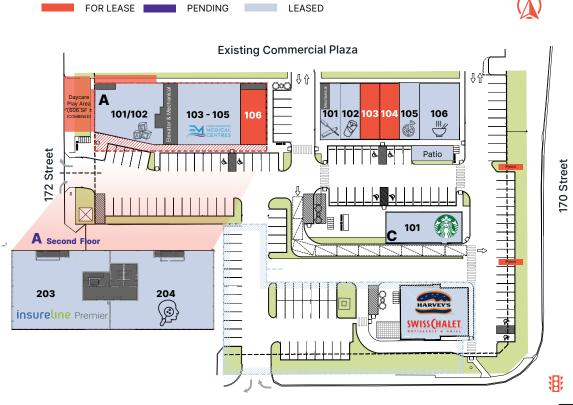
**Immediate** 

Market

# **LAND AREA**

2.58 acres +/-

# SITE PLAN



# SITE PLAN HIGHLIGHTS

- Available unit sizes starting at 1,103 SF ±
- 131 surface parking stalls (est.)
- 4 access points and corner exposure
- Pylon signs with exposure to 170 Street

### **BUILDING A**

Main level CRUs

WISDOM TREE 101/102 **CHILD CARE & OSC** 

**ELIXIR MEDICAL** 103 - 105 **CENTRES &** 

**PHARMACY** 

106 1,437 SF ±

#### Second level offices

**INSURFLINE** 203 **PREMIER** 

**DERMATOLOGY** 204 CLINIC

# **BUILDING B**

Single Storey CRUs

101 **BROW/LASH SPA SHAWARMA &** 

102 MEDITERRANEAN FLAVOURS

1,103 SF ±

103 1,109 SF ±

105 PIZZA PALAZZO

LA PARFUM 106

VIETNAMESE RESTAURANT

#### **BUILDING C**

104

Drive-thru restaurant

101 STARBUCKS - NOW OPEN!

107 Avenue

Please contact us for details and turn-key solutions.







**Rahim Rahemtullah** Partner/VP Sales E: rahim.r@everred.ca

D: 587.635.4202 C: 780.695.1200



**Alexandria Wiemer** Sales Manager Associate, RE/MAX Excellence

E: alex.w@everred.ca